060-0201 **Trailer Latch**

060-0251 With Deadbolt





DESIGNED FOR:

- Travel trailer entrance doors
- RV baggage doors or utility trailer
- All doors with thickness of 1-1/4" to 1-1/2" (other door thicknesses available -please inquire)
- Universal applications -- either right or left handed

Global Locations:

TriMark Corporation

500 Bailey Avenue P.O. Box 350 New Hampton, Iowa 50659 United States Tel: 641-394-3188 Fax: 641-394-2392 1-800-447-0343 www.trimarkcorp.com

TriMark Europe

Cedar Court Walker road Bardon Hill Coalville LE67 1TU United Kingdom Tel: +44(0)1530 512460 Fax: +44(0)1530 512461 www.trimarkeu.com

TriMark (Xuzhou)

Building A5 Jingwu Road Xuzhou Economic **Development Zone** Xuzhou, Jiangsu 221004 PR China Tel: +86 516 8773 0018 Fax: +86 516 8773 0058 www.trimarkcn.com



TriMark **TriMark Corporation**

A TriMark

060-0201 Trailer Latch

FEATURE/BENEFITS:

- Paddle can be locked before door is shut
- Paddle is rigid when locked
- Automotive styling
- Comfortable finger access
- Inside assist for easy door closing
- Water resistant

AVAILABLE:

- With optional built-in deadbolt (060-0251 Series)
- Reversible key for ease of operation

For more information visit www.trimarkcorp.com

- With or without inside release (060-0201 Series)
- Reverse plunger for inward swinging doors (optional)
- KeyOne™ Plus



INSTALLATION:

• Requires (4) #8-32 thread forming fasteners (Available--please inquire)

MATERIAL:

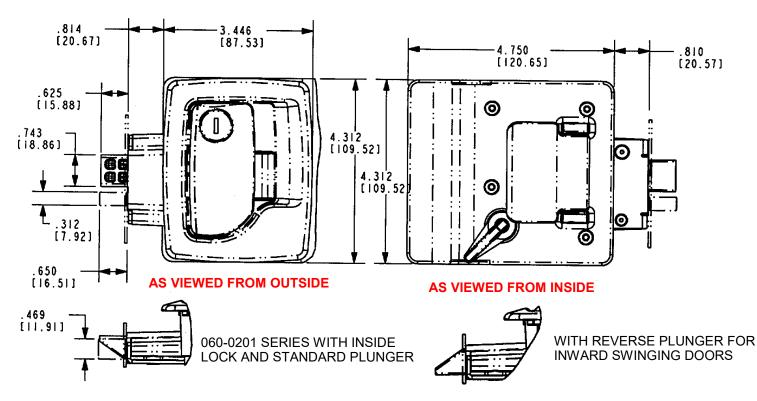
- Major components: die cast zinc alloy
- Strike plate (standard version): die cast zinc alloy
- Strike plate (optional deadbolt version): Steel or noncorrosive stainless steel
- Non-metallic plunger

FINISH:

- Black powder coated or white
- Strike plate (standard version): black powder coating
- Strike plate (optional deadbolt version): zinc plated

CAUTION: Latch does not meet FMVSS 206 (ECE R11) load requirements.

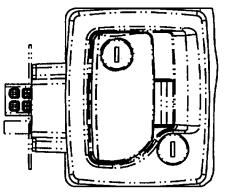
060-0201 With Inside Lock







060-0251 With Built-In Deadbolt Lock

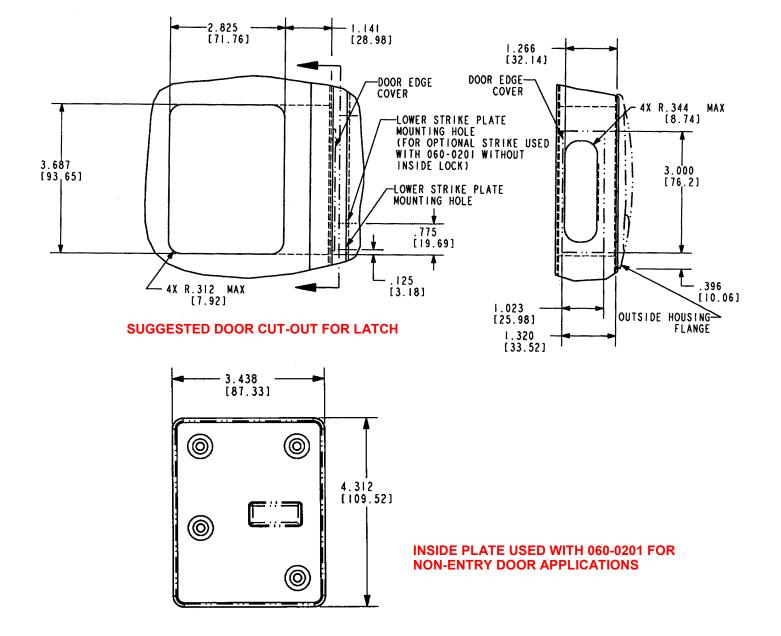


AS VIEWED FROM OUTSIDE

060-0251 DEADBOLT FEATURES:

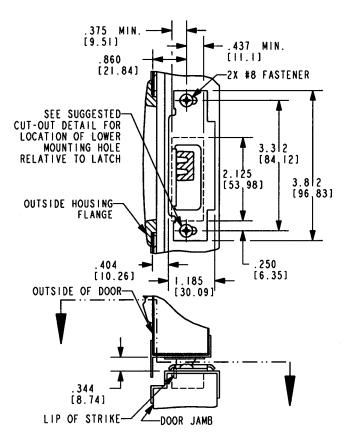
- Built-in deadbolt eliminates the need for an add-on residential type deadbolt
- Requires the same cut-out detail as the standard latch assembly (060-0200/0250/0201)
- Same fasteners may be used for all versions
- Dead bolt locks into the fully extended position for true deadbolt functioning
- Master keying is standard for paddle key cylinder

Individual part dimensions are for reference only. Refer to individual part drawings for complete dimensions, specifications, and installation procedures. Engineering assistance and application drawings are available.

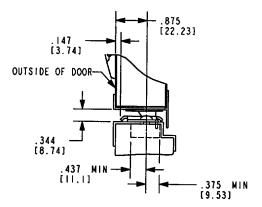




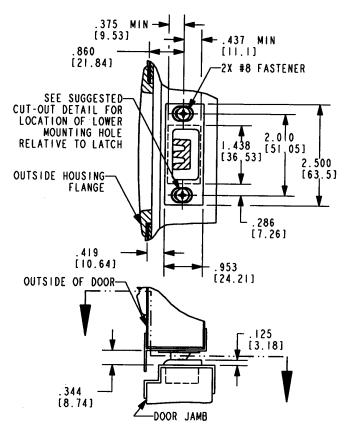
060-0201 Trailer Latch 060-0251 With Deadbolt



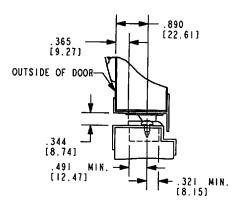
STAMPED STEEL STRIKE PLATE FOR 060-0201 WITH INSIDE LOCK OR 060-0251



STAMPED STEEL STRIKE PLATE FOR 060-0201 WITH INSIDE LOCK OR 060-0251 WITH INWARD SWINGING DOOR



DIE CAST STRIKE PLATE FOR 060-0201 WITHOUT INSIDE LOCK



DIE CAST STRIKE PLATE FOR 060-0201 WITHOUT INSIDE LOCK WITH INWARD SWINGING DOOR